

## New units at the Paks NPP – environmental licensing

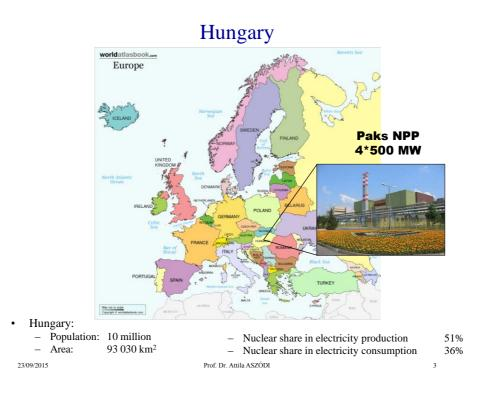
#### Prof. Dr. Attila Aszódi

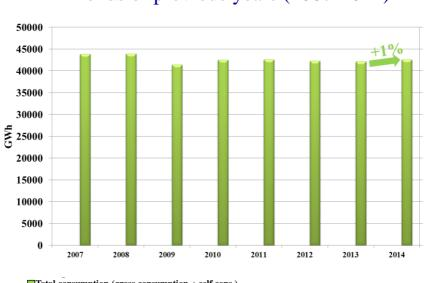
Government Commissioner, Paks-II project Prime Minister's Office, Hungary Member of the Board of Directors, Paks-II Plc.

Vienna, 23 September 2015

# **ENERGY POLICY**

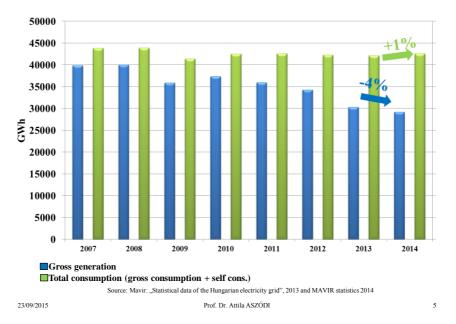
Prof. Dr. Attila ASZÓDI



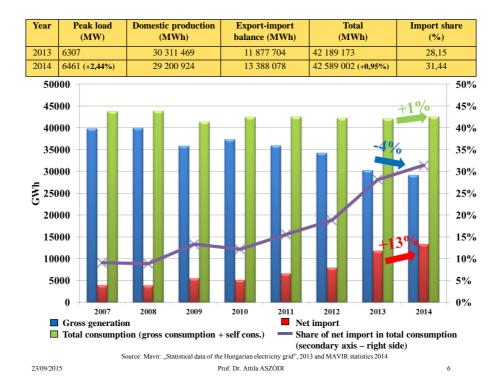


# Trends of previous years (2007-2014)

Total consumption (gross consumption + self cons.) Source: Mavir: "Statistical data of the Hungarian electricity grid", 2013 and MAVIR statistics 2014 Prof. Dr. Attila ASZÓDI

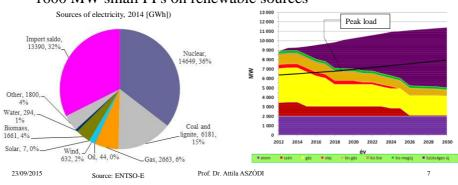


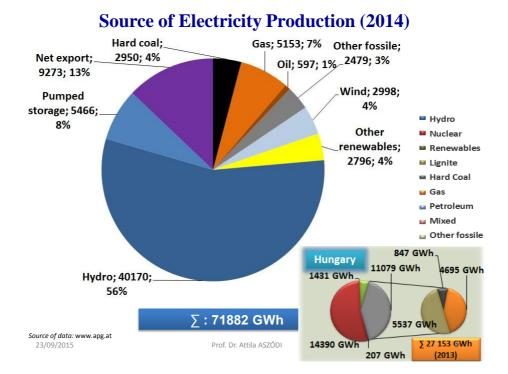
## Trends of previous years (2007-2014)

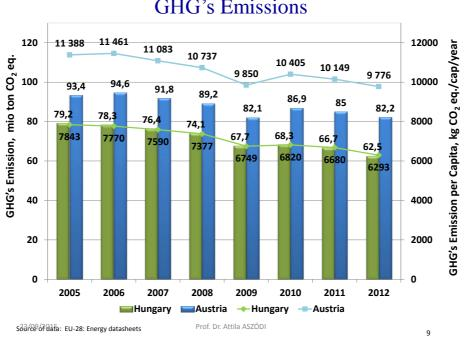


#### The Hungarian electricity consumption

- 2014: Total gross electricity consumption: 42 589 GWh
  - Domestic production: 29 201 GWh
  - Imported electricity: 13 388 GWh
- Expected rate of growth: 1,3%/year (later 1%/year)
- Until 2030 roughly 7300 MW new capacity has to be built
   Within this, 3100-6500 MW can be large PPs (e.g.: nuclear), 1600 MW small PPs on renewable sources





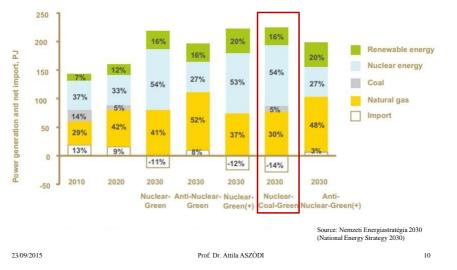


#### **GHG's Emissions**

#### National Energy Strategy - 2030

• Nuclear-Coal-Green scenario

"the long-term maintenance of nuclear energy in the energy mix..."



# **BACKGROUND OF THE PROJECT**

23/09/2015

Prof. Dr. Attila ASZÓDI

#### New units at Paks NPP

- Paks NPP: extension on the agenda since the 80's
- 30th March, 2009: decision-in-principle of the Hungarian Parliament about new units
- 2012: establishment of MVM Paks II. Nuclear Power Plant Development Ltd
- January 2014: Intergovernmental agreement on the peaceful use of nuclear energy by Russia and Hungary
  - Two VVER-1200 type reactors at the Paks site
  - Russian loan for the 80% of construction costs
  - Key point of the IGA: <u>40% localization</u> <u>level</u> (share of domestic suppliers)
  - Nuclear fuel supply is available from the Russian party
  - Spent fuel management (interim storage or reprocessing in Russia), while the spent fuel or the residual waste (in case of reprocessing) will be transferred back to Hungary

Prof. Dr. Attila ASZÓDI



11

# VVER-1200/V491

- The design of the units to be constructed at Paks site: VVER-1200/V491 ٠
- Pressurized water reactor type, developed by the Atomenergoproekt, based on ٠ VVER-1000 (evolutionary reactor design)

Prof. Dr. Attila ASZÓDI

- Same type as offered for Finland (Pyhäjoki site, owner: Fennovoima Oyj) ٠
- Reference unit: Leningrad II-1 and -2 ٠
  - Start of construction: 2008 (unit 1), 2010 (unit 2) \_
  - Start of operation: 2016, 2018 \_

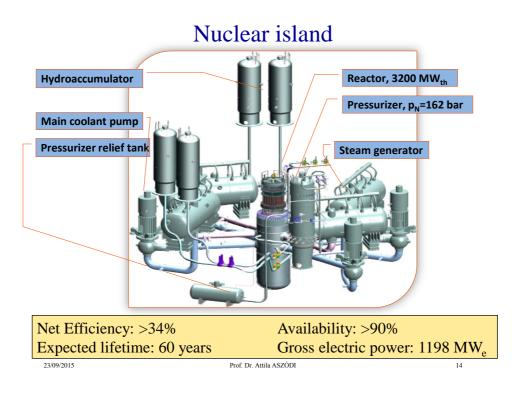


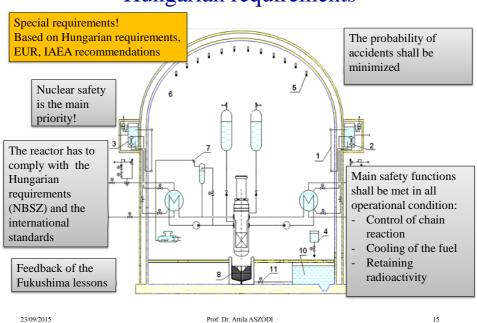
Condenser of Leningrad-II-1

23/09/2015



Steam generator installation at Leningrad-II-1






## Hungarian requirements

23/09/2015

Prof. Dr. Attila ASZÓDI

## Open issues / tendering

- Supplier of the turbogenerator systems?
- Hungarian requirement: 1500 rpm turbine
- Real European possibilities:
- Alstom Arabelle turbine
  - Siemens SST5-9000 turbine \_

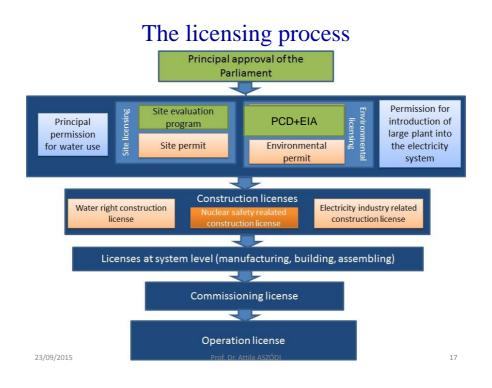


Siemens turbine (up) and Alstom turbine (down) 23/09/2015 Prof. Dr. Attila ASZÓDI

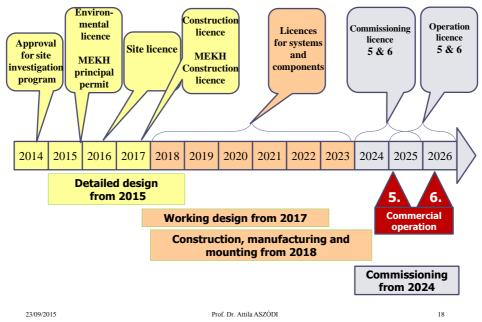
- Supplier of the instrumentation and • control (I&C)?
  - Digital
  - Reliable \_

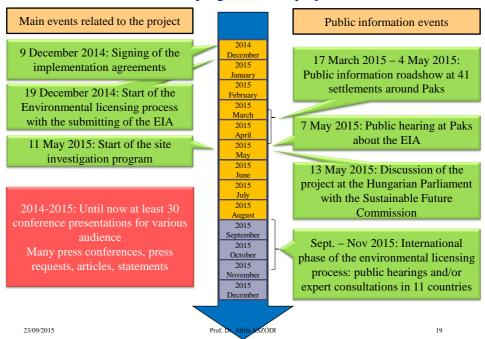


Corys at FL-3 (up); Tianwan (down)



## Planned milestones of the Paks-2 project





#### Extension of Paks NPP – the progress of the project and communication

# ENVIRONMENTAL IMPACT ASSESSMENT

Prof. Dr. Attila ASZÓDI

## Environmental Impact Assessment (EIA)

- The preliminary environmental consultation document was submitted to the authority in 2012
- EIA submitted to the competent authority on <u>19th December 2014</u>
- Public hearing held in Paks in May 2015
  - Plus 41 presentations during the public information roadshow
- International public hearings according to the Espoo Convention
  - EIA was sent to 30 countries
  - 11 countries have been registered in the licensing process (Austria, Czech Republic, Greece, Croatia, Malta, Germany, Romania, Serbia, Slovak Republic, Slovenia, Ukraine)

23/09/2015



Prof. Dr. Attila ASZÓD

21

## Results of the Environmental Impact Assessment

Prof. Dr. Attila ASZÓDI

- The main contents of the EIA:
  - Basic information about the project
  - Impact of the discharged cooling-water into the River Danube (heat plume)
  - Water and air quality assessments
  - Noise- and vibration assessment
  - Radioactive and conventional waste management
  - Flora and fauna analysis
  - Environmental radiation, and radiation exposure of the population living near the site
  - The economic and social effects of the project



Impact area of the construction of the Paks II NPP




Impact area of the operation of the Paks II NPP



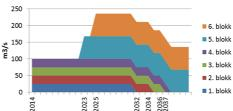
## Environmental effects of the construction

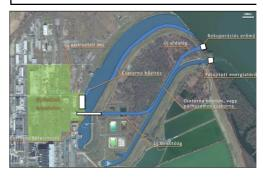
# Cooling of the new units

- The most important impact is the discharging of the warmed-up cooling-water into the River Danube.
- The cooling of the NPP can fulfil all regulatory constraints even in extreme conditions (low water-level, high temperature).
- Regulatory limits:
  - Difference between inlet and outlet water temperature shall be below 14 or 11 °C (depending on the Danube water temperature)
     Design requirement: 8 °C
  - Danube water temperature can't exceed 30 °C at 500 m from the release point









Prof. Dr. Attila ASZÓDI

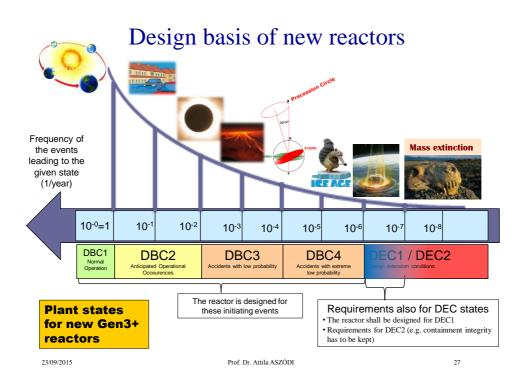
# **SAFETY OF THE NEW UNITS**

23/09/2015

Prof. Dr. Attila ASZÓDI

25

Design basis of External External Initiating Initiating Internal **Events** Events new reactors Initiating Events (natural (human origin) origin) Postulated Initiating Events: events that are able to jeopardize the safety of the NPP Screening 10-5 / year (events without safety significance or below the regulatory limits can be excluded from 10-6 / year the safety analysis) 10-7 / year Inputs: initial conditions, Safety analysis operator actions, safety Deterministic / probabilistic analysis systems, other failures, etc. JL The consequence of a PIE on the safety depends on the plant initial state, the Consequences availability of safety systems, operator AND Frequency actions, etc. (end states) Many different chain of the events is possible, which results in different end states (e.g. no damage / fuel damage / radioactivity release to the environment, etc.) Acceptance criteria **Regulatory limits** The safety analysis determines the end (CDF, LRF) states and their calculated probability Prof. Dr. Attila ASZÓDI 26



# Safety of VVER-1200 – Fukushima-proof design

- Experiences from the Fukushima accident built into the design
- Design for external hazards
  - Seismic resistance
  - Extreme weather conditions (snow pressure, wind load, precipitation, floodings, etc.)
- Preparation for severe accidents
  - Application of passive systems
  - Handling of generated hydrogen or melted core

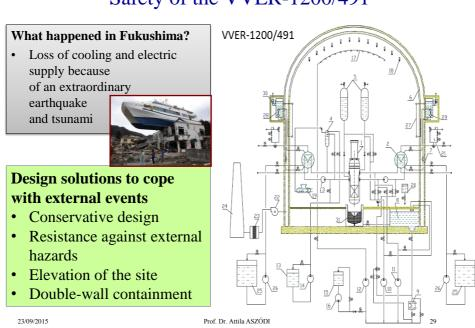
Fukushima-proof design!

Prof. Dr. Attila ASZÓDI

23/09/2015

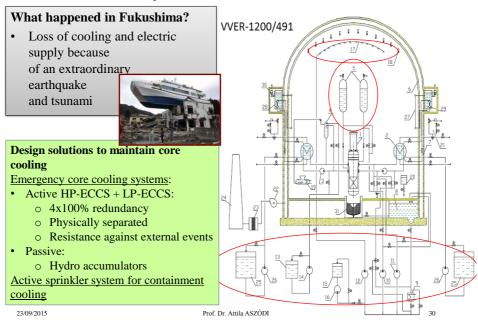
on the site specific data (available data + site investigation results)

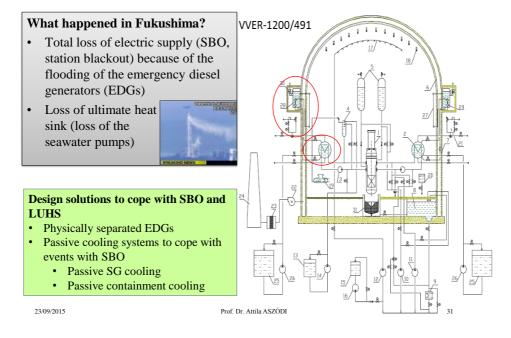
Further requirements based



### Safety of the VVER-1200/491

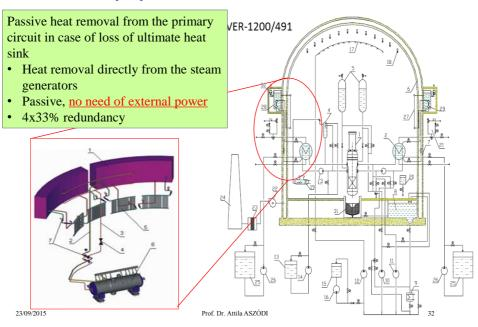
#### Safety of the VVER-1200/491



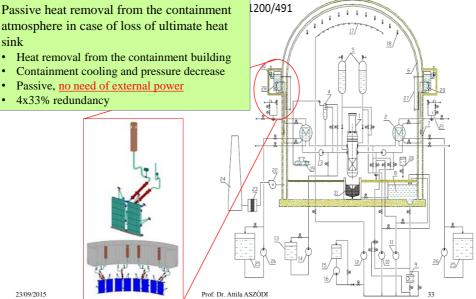


#### Safety systems of the VVER-1200/491

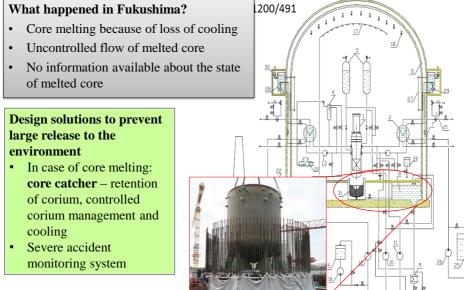
#### Safety systems of the VVER-1200/491

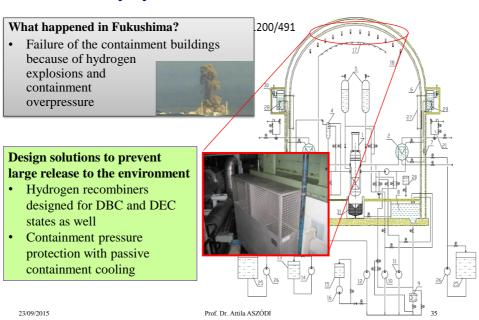


## Safety systems of the VVER-1200/491



## Safety systems of the VVER-1200/491





#### Safety systems of the VVER-1200/491

#### Radiation situation near the site - worst case scenario

Impact areas in case of the Design Extension Conditions (DEC) with the biggest release in this situation (DEC-1: total loss of external power supply; DEC-2: severe accident)

Scenario	Isotope	Xe-133	I-131 (all form)	Cs-137
DEC-1	Release at 35m (TBq)	2.4	0.26	7.2E-5
	Release at 100m (TBq)	190	0.028	3.2E-7
DEC-2	Release at 35m (TBq)	2400	56.2	5.2
	Release at 100m (TBq)	57000	5.47	0.073



#### TAK1-2 (DEC1-2)

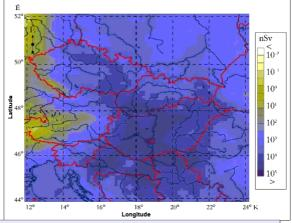
#### According to the Hungarian Nuclear Safety Code

Over 800m: no need for

- urgent emergency responseOver 3000m: no need for
- temporary evacuation
- Over 800m: no need for late permanent evacuation

### International impacts of the Severe Accidents (DEC2)

- For normal operation and Design Basis Accidents: **there are no transborder effects or impacts** of the new NPP in any phase of the project
- For severe accidents comprehensive calculations based on real meteorogical database and the emission database were performed
- The worst case scenario arose in case of considering inhalation doses for children, DEC2 event and late release



The results show that in case of DEC2 event the highest radiation impact with maximum of ~10  $\mu$ Sv inhalation dose can be obtained at the southern borders. The dose never reaches the impact threshold level (90  $\mu$ Sv/year), the dose limit constraint defined by the authority. In other words the impact is neutral.

23/09/2015

Prof. Dr. Attila ASZÓDI

37

	Settlement	Model coordinates		Inhalation effective dose nSv		
Calculated		Width	Length	TAK1 (DEC1) - early	TAK1 (DEC1) - late	
annual	Graz	15.50	47.1	3.296E+00	3.343E+00	
	Zagreb	15.95	45.8	1 133E+02	1 146E+02	
inhalation dose	Vienna	16.40	48.2	5.559E+01	5.669E+01	
rates for	Bratislava	17.15	40.2	1.022E+02	1.0436+02	
children from DEC1 releases	Novi Sad	19.85	45.3	1.105E+02	1.132E+02	
	Beograd	20.45	44.8	8.203E+01	8.448E+01	
	Arad	21.35	46.2	1.232E+02	1.250E+02	
	Kosice	21.35	48.7	6.886E+01	6.979E+01	
	Oradea	21.95	47.0	5.615E+01	5.673E+01	
	Uzhgorod	22.25	48.6	3.758E+01	3.815E+01	
	Settlement	Model coordinates		Effective inhalation dose nSv		
		Width	Length	TAK2 (DEC2) - early	TAK2 (DEC2) - late	
Calculated	Graz	15.50	47.1	2.474E+02	2.679E+02	
	Zograh	15.05	45.8	8.517E±03	0.072E±03	
annual	Vienna	16.40	48.2	4.181E+03	4.625E+03	
inhalation dose	Bratislava	17.15	48.2	7.081E+03	8.559E±03	
	Novi Sad	19.85	45.3	8.307E+03	9.208E+03	
rates for	Beograd	20.45	44.8	6.160E+03	6.969E+03	
children from	Arad	21.35	46.2	9.260E+03	9.906E+03	
	Kosice	21.35	48.7	5.170E+03	5.551E+03	
DEC2 releases	Oradea	21.95	47.0	4.225E+03	4.456E+03	
	Uzhgorod	22.25	48.6	2.819E+03	3.046E+03	

#### Transboundary effects of DEC 1-2 accidents

#### **Radioactive waste**

- Radioactive waste: radioactive material that will not be used later and that cannot be handled as a common waste due to its radiation characteristics
- Radioactive waste management is a task of the state, waste management costs are to be paid by the polluter (operator)
- Radioactive waste management: depends on the waste characteristics (activity, half-life etc.)
- Waste management phases:
  - Processing (e.g. volume reduction)
  - Conditioning (e.g. solidification)
  - Classification
  - Interim storage
  - Final disposal

23/09/2015

Prof. Dr. Attila ASZÓDI

39

Classification of radioactive

waste based on its activity

1. Exemption level: any material

containing radioactive isotope below an activity concentration or total activity level

2. Low-level radioactive waste (based on

determined by law is exempted from

total activity or equivalent dose rate )

3. Intermediate-level radioactive waste

4. High-level radioactive waste – requires individual waste management and special

concentration

authority control

protection measures

#### Radioactive waste

#### Low- and intermediate-level

#### waste

- Interim storage possibility on the site
- Final disposal: National Radioactive waste storage (NRHT), Bátaapát, HU
  - near-surface facility, in depth of 250 m
  - Current capacity: 4600 containers;
  - First near-surface storage vault is available since the end of 2012



Construction of the national radioactive waste storage facility

23/09/2015

Prof. Dr. Attila ASZÓDI

## Radioactive waste

#### Spent fuel

- Spent fuel: during the operational period of the power plant (60 years) 3135 spent fuel elements will be produced
- Spent fuel: high activity concentration, significant heat production, long-life radioactive material

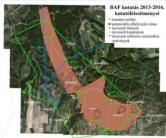
   Not obviously waste!
- Storage under water for 3-5 years
   Spent fuel pool, within the reactor building
- Interim storage: abroad or in a storage facility to be built on the site
- Final disposal: Hungary has established a national policy which was published on May 4, 2015 in the Official Journal. Based on this, a national program is being adopted.
- During realization of the program further Environmental Impact Assessments will be conducted, in line with the Espoo convention.

23/09/2015

Prof. Dr. Attila ASZÓDI



Spent fuel pool in Paks



41

# THANK YOU FOR YOUR ATTENTION!

Prof. Dr. Attila ASZÓDI