

VERIFICATION REPORT

VE-UER-097-MP9.2

Verification of Upstream GHG

Emission Reductions for project:

«Recovery and Utilization of Associated Gas at Bukit Tua LPG Plant – PT. Arsynergy Resources»

For the period: 01/08/2022 to 31/12/2022

Monitoring Period Number: 9

certifying the UER batch

0097_VERI_20160725_2022_007.1158S,112.6206E_485732.595240

according to

ISO14064 Part 2

for intended usage under
The EU Fuel Quality Directive
Version 1.0, dated 6 October 2023

Doppler Energie GmbH Vögelweiderstrasse 8 Wels 4600, Austria

verico SCE Hagenaustrasse 7 D-85416 Langenbach Germany

Tel +49 87 61 722 38 22 Fax +49 87 61 722 38 23 office@verico.eu

www.verico.eu





Table of Contents

1 So	cope of the Verification	3
2Pı	roject Details	4
3 As	ssessment Approach	5
a.	Contract Review	5
b.	Assessment Team	5
C.	Preparation of the Assessment	5
d.	Verification Audits	7
e.	Specific assessment plan for the facility	8
f.	Follow-up of Revisions	8
g.	Technical Review	g
40	bservations and Findings	g
a.	General Information	9
b.	Legal Requirements	g
C.	Accuracy and Completeness	12
d.	Quality assurance / quality management and risk management	13
e.	Data gaps and corrections	13
f.	Assessment of Uncertainties	15
g.	Findings and Non-Conformities	15
h.	Recommendations for Improvements	15
5 V	erification Statement	16

Annexes

Annex 1:	Verification	Assessment Plan	Checklist
AHHOA I.	v GilliGation		OHICCINIISE

Annex 2: Findings List

Annex 3: List of Reviewed Evidences

Annex 4: List of Interviewed Persons

Annex 5: Appointment Certificates





Abbreviations

CAR Corrective Action Request

CDM Clean Development Mechanism

CL Clarification Request

CNG Compressed Natural Gas

EU ETS European Union Emissions Trading Scheme

FAR Forward Action Request
FQD Fuel Quality Directive
GHG Greenhouse Gases
LNG Liquefied Natural Gas

LPG Liquefied Petroleum Gas

ISO International Standard Organisation

MRR Monitoring and Reporting Regulations for EU-ETS

NGL Natural Gas Liquids (Condensates)

PA Paris Agreement

PDD Project design Document

TR Technical Reviewer

UER Upstream Emission Reductions

UNFCCC United Nations Framework Convention on Climate Change



1. Scope of the Verification

Verico SCE, an accredited verification body¹ according to DIN EN ISO 14065 including the validation and verification of GHG assertions based on ISO 14064 Part 1 or Part 2, has been ordered to perform a verification of a monitoring report for the project: « Recovery and Utilization of Associated Gas at Bukit Tua LPG Plant – PT.Arsynergy Resources» in order to confirm compliance of the monitoring report with requirements as set by ISO 14064 Part 2, the Council Directive (EU) 2015/652 of 20 April 2015 laying down calculation methods and reporting requirements pursuant to Directive 98/70/EC (Fuel Quality Directive) of the European Parliament and of the Council relating to the quality of petrol and diesel fuels having regard to Directive 98/70/EC of the European Parliament and of the Council of 13 October 1998 relating to the quality of petrol and diesel fuels and amending Council Directive 93/12/EEC (1). This verification activity addresses in particular:

- > the implementation of the project in accordance with the validated project design document;
- > the amount of emission reductions achieved during the monitoring period

Verico SCE performed all tasks as specified under ISO 14064 Part 3, thus undertaking a systematic, independent and documented process for the evaluation of a greenhouse gas assertion of the above-mentioned project activity against the agreed verification criteria through this verification report. The main objective of this activity is the use of the verification report by the ordered for the creation of UERs that are eligible under the FQD regulation. The process of UER creation requires verification as shown in the third step of the graph on the right. All consecutive steps fall under the responsibility of the fuel supplier using UERs and are not part of this engagement.

Verico SCE has nominated a verification team fulfilling the internal qualification criteria based on ISO 14064 Part 3, ISO 14065 and ISO 14066. The verification process involved an in-depth review of the submitted set of documentation and records as well as background research regarding applied technologies and country-specific circumstances among others. Following a strategic analysis and the determination of assessment risks, a detailed verification plan has been developed.

The verification by a member of the verification team with appointment as lead verifier and covering all competences in the relevant sectoral scopes included web-conferences/emails interchange, with all the personnel involved in the GHG emissions reduction project. A finding list has been provided to the orderer who subsequently revised the documentation. The revised documentation underwent a further review before issuing this final verification report.

The verification statement is given at a reasonable level of assurance. When verifying reported data, a 0.5% materiality threshold has been applied with regard to the total amount of emission reductions thus enabling to confirm that the reported emission reductions are of equivalent confidence as of Commission Regulations (EU) No 600/2012.

The verification has been carried out in the period from 30 March 2023 to 5 April 2023.

DAkkS Accreditation ID D-VS-19003-01-01





Project Title	Recovery and Utilization of Associated Gas at Bukit Tua LPG Plant – PT. Arsynergy Resources		
Brief Description	The project activity owned by PT. Arsynergy Resources, is located in Bukit Tua Oilfield, Roomo Village, Manyar Sub District, Gresik District, East Java Province, Indonesia. The purpose of the project activity is to recover and utilize the associated gas, which would otherwise be flared at Bukit Tua oil and gas collection stations owned by PT Petronas Carigali. The project, which is implemented since 2016, encompasses also a new pipeline to connect the gas collecting station 3 km away from the LPG plant. The project activity is designed to process 40 MMSCFD of associated gas into LPG, condensates and lean gas through dehydration, fractionation, distillation, and condensation processes. The utilization of the recovered gas displaces the use of other fossil fuel sources. The emission sources in the project activity are from the energy used for the compression of the recovered gas and electricity used to operate the LPG plant.		
Project site	Coordinates of the physical site of the project Longitude: 112.620695 E Latitude: 7.115893 S		
Contracting Party of Verification Order	Agasco Ltd (United Kingdom of Great Britain and Northern Ireland) Eagle Tower Cheltenham GL50 1TA, United Kingdom		
Buyer of share of emission reductions	Doppler Energie GmbH		
Corporate registry number	FN 328701 i		
Address Vögelweiderstrasse 8 Wels 4600, Austria			
VAT Number	ATU64996124		
Validated PDD incl. Monitoring Plan	, ()		
Final version of the Monitoring Report	UER Monitoring Report (9 th monitoring period) Version 2 dated 03/04/2023		
Applied methodology	hodol- CDM methodology AM0009 "Recovery and utilization of gas from oil field that would otherwise be flared or vented" Version 07.0		
Monitoring Period	01/08/2022 to 31/12/2022 (both dates included)		
Monitoring Period	01/08/2022 to 31/12/2022 (both dates included)		





Verified UERs	329,986 tCO₂e (covering the complete monitoring period)
Certified UERs	109,508 tCO₂e (unique subset that is certified by this report)
UER batch	0097_VERI_20160725_2022_007.1158S,112.6206E_485732.595240

3. Assessment Approach

a. Contract Review

Based on submitted information on the project idea, its location, relevant stakeholders and the applied methodology, it was agreed to execute the project under an extension of the framework contract for UER activities closed with Agasco Ltd. Addendum to this framework contract was accepted by Agasco Ltd purchase order. The scope of accreditation of verico SCE as accredited validation and verification body covers all relevant scopes (here CDM scope 1 and 10) of this project activity, and verico SCE has access to auditors covering the required competences in the sectors related for this activity. The contract complies with the internal requirements of the validation and verification body. The cost estimate ensured that the required personnel and time resources were available for processing. The client confirmed the independence of the verification team members and verico SCE in writing.

b. Assessment Team

Lead Auditor:

Jing (Robin) Wang ISO14064-2 CDM Scopes: 1,3, 8, 10

Auditor(s):

Werner Betzenbichler ISO14064-2 CDM Scopes: 1 to 13

The appointment certificates confirming the qualification of the team members are provided under Annex 5 of this report.

c. Preparation of the Assessment

The verification criteria were agreed between the client and verico SCE prior to the assessment as the verification of the monitoring report to meet the requirements under ISO 14064 Part 2, the Council





Directive (EU) 2015/652 of 20 April 2015 laying down calculation methods and reporting requirements pursuant to Directive 98/70/EC (Fuel Quality Directive) of the European Parliament and of the Council relating to the quality of petrol and diesel fuels having regard to Directive 98/70/EC of the European Parliament and of the Council of 13 October 1998 relating to the quality of petrol and diesel fuels and amending Council Directive 93/12/EEC (1).

At the start of this verification activity, the project participants submitted the project documentation and emissions reduction estimations. By reviewing and evaluating these documents a strategic and risk analysis has been performed in order to develop an project-specific assessment plan, that has captured and identified all relevant areas of assessment in order to reduce assessment risks and to enable a statement at a reasonable level of assurance that the project complies with the requirement of ISO 14064 Part 2 (ISO 14064-2).

Verico SCE has been provided with a Monitoring Report version 1 dated 15 March 2023 and underlying data records covering the monitoring period. These documents serve as the basis for the assessment presented herewith. The reporting period starts 01 August 2022 and ends on 31 December 2022 (including the first and last day of this monitoring period).

The following table presents the areas of concern, which needed further investigation beyond the document review, the associated risks which might result in non-compliance and the initially selected assessment methods. This list has been prepared before drafting a detailed verification plan for the web-based interviews and the following on-site mission.

Area of Concern	Risk	Assessment method
Technical /physical project boundaries	Connected oil wells and Gas recovery with respect to Points to monitor the volume of recovered gas and fuel gas consumed by the project activity for the processing station; which are set corresponding to all material flows including on-site consumption.	Interview and inspection of Evidence/s presented on engineering and procurement contract reports Feasibility Study Report, Proofs regarding amount flared in historical circumstances Physical visit by the lead auditor
Correctness of underlying data	Use of inappropriate calculations Incorrect conclusions	Data verification
Implementation of the approved monitoring plan	Any binding requirements from validation of the validated PDD / registration scheme	Audit Inspection Document review
Calculations / estimations	Excel sheets for ER calculation Data correctness and quality, and estimations	Review of excel files (initial and final versions) Historic records
Baseline Emissions	Quality of recovered gas(feed gas) measured at Point F	Inspection Document review
Project Emissions	fuel gas (lean gas) consumed by gas-fired compressors	Inspection Document review
Leakage Emissions	Not considered acc. to validated PDD	n.a.
Monitoring Plan	Identification of Key instruments	Review of excel-tables





Area of Concern	Risk	Assessment method
	Correct monitoring locations Monitoring Parameters	Documentation Review Interview
Environmental integrity	Appropriate approvals	Interview Document review
Quality assurance / quality control	Data quality of ER calculations Calibration records	Inspection Document review

d. Verification Audits

A verification audit including on-site inspections took place on 30 March 2023. During the audit, interviews and document reviews were conducted.

A Finding list was issued, and some editorial and other minor errors were discussed with the project participants resulting in a need for revising the Monitoring Report. Further proofs and a revised version of the Monitoring Report, labelled as version 2 dated 3rd April 2023 have delivered subsequently. All proofs (records, photos, databases, documents) have been checked during the second round of the audit process. A list of reviewed documents is provided in Annex 3 of this Verification Report.

Annex 4 to this report provides a list of interviewed persons.

The following figure provides some impressions of points discussed during the audits:













The Ultrasonic flow meter for feed gas/at Point F (Elster Instromed Q. Sonic 4C)



The compact orifice plate flow meter for lean gas (Rosemount 3051CFC)



The energy meter (Schneider PM5560 0.2S)

e. Specific assessment plan for the facility

Together with the verification process, the checklist as referred to under 3.c. has been completed with information collected and verified during documents reviews and both on-line audits and indicates the details of findings/confirmations. The checklist and the collected information and documents remain as internal verification documentation at verico SCE. The project-specific checklist with the final results is provided in Annex 1 of this Verification Report.

f. Follow-up of Revisions

After the delivery of requested further evidence and the revision of the project documentation addressing the identified non-compliances, a further round of desk reviews has taken place, assessing

these submissions. All final assessments regarding the closure of findings is documented under the finding list, attached as Annex 2 to this report.

g. Technical Review

Before the report is approved, an internal review is conducted by a lead auditor (Technical Reviewer) assigned to it by the verification body who was not himself a member of the audit team. The main focus of this process is the assessment of the completeness and traceability of the validation carried out on the basis of the internal and external validation report. If necessary, the validation team will be asked to catch up on missing test steps or to correct or supplement the test report to increase transparency.

This particular review has been conducted by Luis Robles Olmos, who is appointed as Technical Reviewer of ISO14064 Part 2 activities covering ISO14064-2 CDM Scopes 1,3,7,10,13,14,15. His appointment certificate is provided under Annex 5.

4. Observations and Findings

a. General Information

All information regarding the involved project proponents, the organizational arrangements, the daily practice and technical features have been proven to be correct. All procedures relevant to the project have been provided and their application on the project activity properly checked.

The verification focused on the correct implementation of the project (installations, monitoring equipment and procedures, quality assurance procedures), including the correctness of assumptions and calculations with possible impacts on the monitoring and verification process (e.g., uncertainty analysis).

All monitoring activities are either in accordance with the validated project design document, and all information regarding applied procedures, maintenance and data processing is clearly documented.

The project boundaries are clearly established as per the validated PDD version 11 dated 3 February 2023 and the Monitoring Report subject of this verification.

b. Legal Requirements

The project is in compliance with the host country's legislation. All required licenses are available. It is also evident there are no specific legal requirements to deliver the required service in the manner as done by the project activity. Hence the baseline scenario as claimed for in the validated PDD is still deemed being applicable. Thus, it can be confirmed that the baseline identification process by the project proponents and the according validation are both transparently and suitably presented. There are no legal requirements introduced since validation, which would have changed the conditions for determining the baseline scenario.





Eligibility of the GHG project under the GHG program

The project is expected to be used under the EU Fuel Quality Directive, which is complemented with rules on the eligibility set by «COUNCIL DIRECTIVE (EU) 2015/652 of 20 April 2015 laying down calculation methods and reporting requirements». Further assistance is given by the «GUIDANCE NOTE on approaches to quantify, verify, validate, monitor and report upstream emission reductions», which also implicitly contains further requirements to be considered when determining the eligibility of an individual project. While many EU member states simply make reference to these provisions, some other countries have adopted specific implementation rules, which set further requirements. The following table lists the eligibility of the GHG project in the context of generic and specific requirements available at the time of verification.

ID	Requirement	Observation
EU-D1	UERs shall only be applied to the upstream emission's part of the average default values for petrol, diesel, CNG or LPG.	As confirmed in original validation report.
EU-D2	UERs originating from any country may be counted as a reduction in greenhouse gas emissions against fuels from any feedstock source supplied by any supplier.	This does not restrict the use of UERs for any eligible project.
EU-D3	UERs shall only be counted if they are associated with projects that have started after 1 January 2011.	As confirmed in original validation report.
EU-D4	UERs shall be estimated and validated in accordance with principles and standards identified in International Standards, and in particular ISO 14064, ISO 14065 and ISO 14066. The UERs and baseline emissions are to be monitored, reported and verified in accordance with ISO 14064 and providing results	The requirements of these standards and regulations have been used in the context of this verification (see following sections)
	of equivalent confidence of Commission Regulation (EU) No 600/2012 and Commission Regulation (EU) No 601/2012. The verification of methods for estimating UERs must be done in accordance with ISO 14064-3 and the organisation verifying this must be accredited in accordance with ISO 14065;	





ID	Requirement	Observation
EU-D5	In order for UERs to be eligible, fuel suppliers shall report: - the non-reusable certificate number uniquely identifying the scheme and the claimed greenhouse gas reductions; - the non-reusable number uniquely identifying the calculation method and the associated scheme;	Compliance with the first two bullet point will depend on the member state at which the UERs shall be used. Although recommended by the Commission, most member states have not established a UER registry enabling easy compliance with that requirement. In the absence of requested solutions, a unique number for the UER batch will be assigned by the verico SCE verification report. However, this unique number does not consider the calculation method, as a common standard for the identification of calculation methods is neither given nor required.
EU-G1	For emission reductions to be eligible to be claimed as UERs they must be additional to any emissions changes that would have been expected in the most likely counterfactual scenario.	As confirmed in original validation report.
EU-G2	Any particular batch of emission reductions from a given project may only be claimed against FQD GHG emission reduction obligations or other emission reductions targets once. These emission reductions cannot be claimed under the Kyoto Protocol's Clean Development Mechanism or the Joint Implementation. Similarly, upstream emission reductions that have been accounted for third party emission reductions schemes shall not be eligible under the FQD.	According to confirmation by the project proponents the use of the verified emission reductions as UER is the only purpose of this verification activity. However, further claims have to be excluded by contractual arrangements amongst sellers and buyers, if deemed necessary.
EU-G3	The boundary should include all GHG sources and removals and any GHG source, sink, or reservoir that is controlled, related to, or affected by the project (ISO 14064-2 Article 5.3). These are considered 'relevant' sources. Examples of project boundaries can be drawn from CDM methodologies and in the ICCT report on «The Reduction of Upstream Greenhouse Gas Emissions from Flaring and Venting».	As confirmed in original validation report and the underlying PDD / monitoring plan.



Further Reporting Requirements under the GHG program

The project documentation fulfils all reporting obligations as given by the applicable regulations for UER activities (EU Regulation (EU) 2015/652 Annex 1 part 2 No. 1e) and 1h)). In particular this addresses the following data:

Oil Production Related Data

Parameter	US Unit	Value	Metric Unit	Value
GHG intensity prior to project implementation			g CO₂eq/MJ	42.04
GHG intensity after reduction measures			g CO₂eq/MJ	1.21
Crude oil amount for this monitoring period	BBL	9,367	t (×0.137)	1283.28
Gas amount for this monitoring period	SCF	15,688,563	M ³ (×0.0283168)	444,249.90
Reporting year gas-to-oil ratio (GOR) in solution during this monitoring period	SCF/BBL	1,675	M³/t	346.183

All information has been checked for consistency and plausibility.

c. Accuracy and Completeness

As result of reviewing evidence and pertaining document, it can be confirmed that all relevant parameters for the ex-post determination (quantity of recovered gas, fuel gas consumed on-site and electricity consumed by operation of the project activity) have been monitored according to the monitoring plan. This addresses in particular:

- $V_{MP,y}$ Volume of the recovered gas measured at point F, measured by the flow meters;
- NCV_{RG,MPy} NCV of recovered gas automatically sampled by on-line gas chromatography at point F;



- FC_{MP,y}- Volume of the fuel gas (lean gas) on-site consumed by compressors of the LPG plant, measured by the flow meters;
- ➤ MWhproject Electricity consumed by the LPG plant, measured by the Energy meters.

All parameters within the project boundary are metered at high accuracy. The reported emission reductions are of equivalent confidence as of Commission Regulations (EU) No 600/2012, which contains general principles for verification and the accreditation of verifiers and Commission Regulation (EU) No 601/2012 which contains general principles for monitoring and reporting that can be applied to upstream emission reduction projects.

d. Quality assurance / quality management and risk management

The monitoring system, related procedures and its implementation are in compliance with the requirements set by the underlying regulations and standards. All data which require metering are clearly identified and according arrangements have been made in line with appropriate procedures for data collection and its analysis. All parameters were determined as prescribed in the monitoring plan and associated (inherent) risks have been considered by implementing appropriate maintenance and quality assurance procedures. Reporting procedures reflect the monitoring plan and consolidated data and event logs are stored electronically. The necessary internal procedures and additional internal work instructions support the determination of all the parameters listed in the monitoring plan in an effective manner.

e. Data gaps and corrections

The monitoring system, related procedures and its implementation are in compliance with the requirements set by the underlying regulations and standards. All data which require metering are clearly identified and according arrangements have been made in line with appropriate procedures for data collection and its analysis. All parameters were determined as prescribed in the monitoring plan of the validated PDD and associated (inherent) risks have been considered by implementing appropriate maintenance and quality assurance procedures.

Monitored monthly aggregated data of volume and electricity consumption, is collated to the project owner each month for billing purposes. Calibration records were ascertained. These instruments across the project activity are:

- Recovered gas (feed gas) flow meters at point F
- Fuel gas (lean gas) flow meters at compressors unit of the LPG plant.





> Energy meters at the LPG plant.

Records of data are maintained in compliance with the legal requirements. Up-to-date information of monitoring instruments is shown in the following tables:

Monitoring in- strument	Instrument type	Accuracy	Calibration valid period
Flow meter for recovered gas	Meter Gas Ultrasonic(USM): Elster Instromed Q. Sonic 4C Flow computer: (Tag No.FQI-2611) Emerson FloBoss S600+; 21495120 Static Pressure Transmitter: (Tag No.PT-2611) Yokogawa/0~63.28 kg/cm² Temperature Transmitter: (Tag No.TT-2611)	+-1%	Main meter : from 02/06/2021 to 02/06/2028 Backup meter from 02/12/2020 to 02/12/2027
Flow meter for fuel gas (lean gas)	Yokogawa/—17.780~65.56°C Rosemount 3051CFC Compact Orifice Plate SN 0067807	+-1.65%	Previous calibration: from 10/01/2022 to 10/01/2023; Latest calibration: From 04/01/2023 to 04/01/2024
Energy meters	Schneider PM5560	0.2\$	Previous calibration: from 27/11/2021 to 27/11/2022 Latest calibration: From 30/12/2022 to 30/12/2023

The specification and instruction manuals have been checked and found that the flowmeter is equipped with automatic temperature (T) and pressure (P) compensation and automatic correction of compression coefficients, so they can directly measure volume flow and accumulated flow under standard conditions.



No data gaps were detected during the monitoring period under verification. It can therefore be concluded by a high level of assurance that the implemented monitoring plan has performed as to ensure a proper monitoring of emission reductions towards ensuring the verifiability of monitoring report for the period 01/08/2022 till 31/12/2022.

f. Assessment of Uncertainties

It can be confirmed that the available data meet uncertainties requirements as specified by the EU ETS.

According to the requirements as set by Article 19 & 26 of Commission Regulation (EU) 601/2012, the highest tier in Annex II should be applied for projects classified into category B installation (annual baseline emissions estimated in PDD more than $50,000~tCO_2e$). For gaseous and liquids fuels the maximum permissible uncertainty is $\pm 1.5~\%$ for tier 4.

Uncertainties are assessed as per EU ETS Guidance Document No.4, Route CO-2a where the maximum permissible error specified for that instrument in service is used.

According to the calibration reports, those feed gas flow-meters at point F are shown meet accuracy class 1.0 (+-1%) which complies with EU ETS requirements for 1.5% uncertainty for major source streams.

No data gaps of flow data were detected during the monitoring period under verification. It can therefore be concluded with a high level of assurance that the implemented monitoring plan ensures a proper monitoring of emission reductions for the period 01/08/2022 to 31/12/2022 inclusive.

g. Findings and Non-Conformities

To evaluate whether the requested confirmation can be given, verico SCE established a checklist and conducted a specific analysis. A confirmation was made and attached to the verification report.

No Forward Action Requests were issued from the previous verification.

One(1) CAR and three(3) CLs were issued during this verification, which is mainly for editorial issues and requesting more specific description to be corresponding to the methodology.

All CAR and CLs were closed after the required information was provided and found acceptable.

h. Recommendations for Improvements

n/a



5. Verification Statement

Verico SCE has undertaken the verification of the GHG emission reduction project «Recovery and Utilization of Associated Gas at Bukit Tua LPG Plant – PT. Arsynergy Resources» located in Bukit Tua oil field in East Java, Indonesia, and implemented by the project proponent «Agasco Ltd», covering the monitoring period from 1st August 2022 to 31st December 2022 in accordance with:

- > the registered project documentation,
- the requirements of ISO 14064 Part 2,
- the Council Directive (EU) 2015/652 of 20 April 2015 laying down calculation methods and reporting requirements pursuant to Directive 98/70/EC (Fuel Quality Directive) of the European Parliament and of the Council relating to the quality of petrol and diesel fuels having regard to Directive 98/70/EC of the European Parliament and of the Council of 13 October 1998 relating to the quality of petrol and diesel fuels and amending Council Directive 93/12/EEC (1).

The project will reduce emissions by recovering and utilizing the associated gas from oil fields, currently being flared and processing the recovered gas into hydrocarbon products. The preconditions for approval were still present in relation to the project activity during the verification period. The project activity has been carried out in accordance with the project documentation.

One(1) CAR and three(3) CLs were issued during this verification. No findings were left unsolved or remaining at the issuance of the verification statement.

The verification team is therefore of the opinion that the GHG Assertion of the project «Recovery and Utilization of Associated Gas at Bukit Tua LPG Plant – PT. Arsynergy Resources» is implemented as planned and described in the project design document, and that it is in accordance with the underlying requirements. All monitored data and calculation of emissions or removals have been assessed and it can be confirmed at a reasonable level of assurance, that the data is free from material misstatements.

The verified amount of emission reductions during the monitoring period from during the monitoring period from 1st August 2022 to 31st December 2022 amounts to:

329,986 tCO₂e





The reported emission reductions are of equivalent confidence as of Commission Regulations (EU) No.600/2012, which contains general principles for verification and the accreditation of verifiers and Commission Regulation (EU) No.601/2012 which contains general principles for monitoring and reporting that can be applied to upstream emission reduction projects.

Therefore, verico SCE hereby certifies at a reasonable level of assurance that the unique UER batch(es)

0097_VERI_20160725_2022_007.1158S,112.6206E_458632.485732

0097_VERI_20160725_2022_007.1158S,112.6206E_485732.595240²

0097_VERI_20160725_2022_007.1158S,112.6206E_595240.788618

is (are) established exclusively on verified emission reductions achieved in a contiguous time period in the calendar year 2022 by the GHG project «Recovery and Utilization of Associated Gas at Bukit Tua LPG Plant – PT. Arsynergy Resources».

Beijing 04.04.2023

Los Molinos (Madrid), 12.04.2023

Robin Wang

Lead Auditor

Luis Robles Olmos

Technical Reviewer

Langenbach, 11.10.2023

Javier Vallejo Drehs

Verification Body verico SCE

² This specific report is issued to confirm certification of this batch, each batch of the same monitoring period (if more than one) receives an own dedicated verification report

Annex 1 Checklist of the Verification Assessment Plan





Forward Action Requests and Issues remaining from Validation or previous Verification

Forward Action Request	Verified situation	Concl.
Not applicable	N/A	OK

SECTION 1. Project plan (Project description)

Requirement	Verified situation	Concl.
General description of the project		
1.1. Does the GHG Report provide general information of the project?	The UER Monitoring Report (hereafter referred to as the MR) titled "Recovery and Utilization of Associated Gas at Bukit Tua LPG Plant – PT. Arsynergy Resources " for the 9 th monitoring period 01/08/2022 to 31/12/2022, final version 2 dated 3 rd April 2023, presented general information of the project and found the consistency with the validated PDD version 11 dated 3 rd February 2023 (revision for extension of operating period from 5 years to 10 years).	OK
	By on-site checking, it is found that during this monitoring period, there were no changes in operator body, production facilities and monitoring equipment.	
	The production capacity of the associated oil wells has been confirmed with Bukit Tua Oilfield that the output was basically stable in this monitoring period. The production data in this monitoring period has been checked, which contains	
	"Monthly Production Data 2022.xlsx"	





Requirement	Verified situation	Concl.
	"GHG per MJ Data, Aug-Dec 2022.xlsx"	
	"GOR Aug-Dec 2022.xlsx"	
	The motoring and reporting actions were well implemented following the monitoring procedures of the validated PDD.	
	The data of the recovered associated gas and resulted emission reductions has been specified in the MR and calculation spreadsheet.	
1.2. Is there any open issue in the validation / previous verification?	The validation report of the project and previous verification reports for the 8 th monitoring period from 01/01/2022 to 31/07/2022 have been checked and no open issue was found.	OK
Implementation status of the project activity		
1.3. Is the project location indicated? Confirm geo-graphical coordinates	Coordinates of the project site have been included in the final version of the MR	OK
	It was compared with that in the Validation Report (2023-01-Agasco, version 1 dated 3 rd February 2023) and found the same.	
	The coordinates were also confirmed through on-site inspection by Google GPS. The geographical location of the recovery and processing plant is	
	112.620695°E, 7.115893°S.	
	It was also checked against the managing plan of the project activity "RKL-RPL Rinci sem. 1 2022 final.pdf" and found consistent.	
	The state of the s	

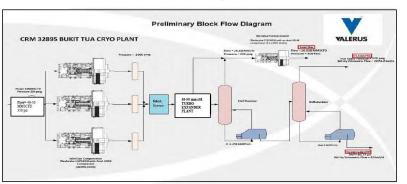




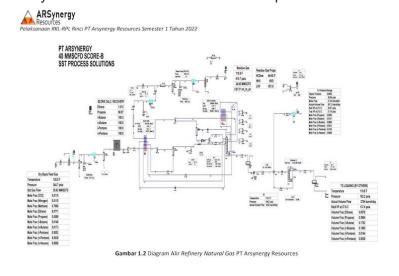
1.4. Are all GHG sources relevant to the project identified? Is any emission source missed? Check the site lay-out and confirm through site tour.

Project boundary is well identified all the GHG sources of the oil and gas separation facility and the processing station, such as the location of the Point F (delivery point) at the Bukit Tua oil and gas collection stations owned PT Petronas Carigali, 3km away from the LPG plant.

The other GHG sources outside the project boundary are also well established as illustrated in Section B.1 of the MR. The pipeline and all the infrastructures were on-site confirmed by the Lead auditor.



The diagram above was also checked against the managing plan of the project activity "RKL-RPL Rinci sem. 1 2022 final.pdf".






OK



Requirement	Verified situation	Concl.
1.5. Confirm conformance with GHG program requirements: baseline and monitoring methodology - Applicability conditions. Please refer to the complete description of the applicability conditions and confirm that the project activity meets all the requirements.	The project has correctly applied the methodological requirements that were covered by the validated PDD.	OK
 1.6. By means of an remote audit: List each technical component and equipment and check design parameters and actual status of installation and / or operation. Please check to ensure that all physical features of the proposed project are in place and operated according with the GHG program requirements. In cases where there are a large number of components and equipment items and the check of all of them is not an available option, then a random sampling check shall be performed. Justify here the sample chosen and describe the results. 	All relevant flows and technical components are displayed in the diagram in Section B.1 of the final version of MR. The existence of the piping system and technical components such as flow meters and sampling points were verified by the lead auditor. It can therefore be demonstrated that all physical features including the relevant meters are in place. CL#01 was raised for indication of Point F to be corresponding to the methodology. It was closed after the delivery point was emphasized also Point F. CL#02 was raised for clarification of lean gas composition. It was closed after the inclusion of methane(C1) and ethane(C2) was emphasized.	CL#01 CL#0 OK
1.7. Have responsibilities for monitoring been described and specified?	Responsibilities and functions are described within the last version of the MR and conform to the actual situation. Information is included in the MR Section C. "Monitoring Procedure" and Job Description". It has been checked against the monitoring manual of the project operator during on-site inspection.	OK
 1.8. Check QA/QC, management systems. Are procedures described and specified? Are they consistently applied? documented instructions, management manual 	The MR Section C "oorganization Chart" clearly establishes the organizational structure and management roles and responsibilities in the documentation, data and information collection, monitoring and its archiving.	OK







Requirement	Verified situation	Concl.
	It is found that during this monitoring period, there were 200 staffs have all been trained in terms of QHSE in the periodic training course at head office.	
 1.11. Check the environmental report, license, permit and compliance to the local environ- mental legislation (if relevant). 	The proof "RKL-RPL Rinci sem. 1 2022 final.pdf" has been submitted and checked accordingly.	OK
1.12. Check contribution to sustainable development, in accordance with the GHG program.	Not applicable	OK
1.13. Check issues with local stakeholders, claims, complaints, etc.	Not relevant at the time of 9 th monitoring period	OK





Requirement	Verified situation	Concl.
2.1. Is the project location indicated? Confirm geographical coordinates?	There is no any change to the validated PDD and previous verification. The details of project location are described appropriately in the final version of the MR.	OK
2.2. Are all GHG sources relevant to the project identified? Is any emission source missed? Check the site lay-out and confirm through site tour.	There is no any change to the validated PDD version 11 dated 3 rd February 2023 and previous verification. The details of GHG sources are described appropriately in the final version of the MR.	OK
2.3. Confirm conformance with GHG program requirements:	As per the validated PDD.	OK
baseline and monitoring methodology - Applicability con- ditions. Please refer to the complete description of the ap- plicability conditions and confirm that the project activity meets all the requirements.	There is no any change to the validated PDD and previous verification (the 8 th monitoring period).	
2.4. By means of an web-interview: List each technical component and equipment and check design parameters and actual status of installation and / or operation. Please check to ensure that all physical features of the proposed project are in place and operated according with the GHG program requirements.	All information is consistent with Section A.4."Technical measures" of the final version of the MR. Processing system, components and measurement instrument etc were verified by means of witness of on-site inspection and found the consistency and comparability with the description in the validated PDD.	OK
In cases where there are a large number of components	The relevant supporting evidences including	
and equipment items and the check of all of them is not an	Layout of processing system;	
available option, then a random sampling check shall be performed. Justify here the sample chosen and describe the results.	Reading records of volume of feed gas (recovered gas);	
	Records of fuel gas (lean gas) consumption;	
	Relevant receipts / bills;	
	Calibration reports of flowmeters and energy meters.	







Concl.

CAR#01

CL#03

OK



quirement	Verified situation			Con
	Instrument type	Accuracy	Calibration valid period	
	Flow meters for lean gas (f	uel gas)		
	Rosemount 3051CFC Compact Orifice Plate	+-1.65%	Previous :10/01/2022	
	SN 0067807		Latest : 04/01/2023	
	Instrument type	Accuracy	Calibration valid period	
	Energy meters	'	•	
	Schneider PM5560	0.2\$	Previous: 27/11/2021	
			Latest: 30/12/2022	
	There is a second meter call class accuracy of 0.5S), who bration by grid company, use records is cross checked we electricity purchase invoices. For conservativeness, the recorded by the Schneider be used for project emission. It is confirmed that the valid	nich is mainten used as the bill with PLN meter s. larger value of PM5560 and I ns calculations.	ance and cali- ling meter.The readings and the electricity PLN meter will	
	tificates covers this monitori	ng period.		
	CAR#01 was raised for the	typo in Section	B.1	





Requirement	Verified situation	Concl.
	It was closed after the type of the flow meters used to measure the feed gas was specified appropriately in the final version of the MR.	
	CL#03 was raised for the completeness of data in Section D.2 such as accuracy of the meters and the frequency for sampling. It was closed after the necessary data was added.	
2.6. Has the data been generated at the frequency required by the applied criteria, procedure and or methodology?	The frequency implemented has been found in line with the Monitoring Plan in the validated PDD.	OK
	 Flow-meters are continuously measured and aggregated readings automatically; Data recorded and reported by monitoring team on daily basis; Monitoring reported prepared periodically and at least monthly. 	
2.7. Have types of measurement instrumentation used been described and specified?	There is a comprehensive description in the validated PDD, which is consistent with the real situation in this monitoring period.	OK
2.8. Is the accuracy of equipment used for monitoring sufficient and regularly controlled and calibrated according to current good practice? Check relevance of maintenance and calibration. Check relevance of laboratory analysis if necessary.	Satisfactorily. The technical specifications (accuracy" 1.0 class) of flow meters at Point F and analysis in Uncertainty Assessment (1.0% meets 1.5% uncertainty threshold provision in (EU) 601/2012) were described appropriately in the final version of the MR.	OK
2.9. Check responsibilities and authorities for monitoring and reporting. Are the monitoring results consistently recorded, reviewed and approved?	Satisfactorily. As per above	OK



(vericosse

Requirement	Verified situation	Concl.
2.10. Reporting period: Defined?	01/08/2022–31/12/2022 as per the MR for 9 th monitoring period and calculations.	OK
2.11. If the GHG program includes the determination of environmental and/or social indicators, have the sustainable development indicators been monitored?	Not relevant	OK
 2.12. Check monitoring of Environmental and Social indicators (if relevant) implementation of measures monitoring equipment quality assurance procedures external data. 	Environmental monitoring and management plan has been checked and found no relevant aspects need to be assessed during verification.	OK





Monitoring procedures	Verified situation	Concl.
Confirm that the Monitoring procedure contains all the necessary parameters and that they are monitored in accordance with the GHG program using the following table:	See table below	

Parameter	Units	Monitoring Methodology	Verified situation	Concl.
		□Estimation		OK
Volume of the total recovered gas measured at Point F		□Modelling	The approach meets the data quality requirements comparable to the EU ETS.	
by the Ultrasonic flow meter	Nm³	⊠Measurement		
		□Calculation		
$V_{MP,y}$		□Other:		
		□Estimation		OK
Average net calorific value of recovered		□Modelling	The approach meets the data quality requirements comparable to the EU ETS.	
gas at Point F	TJ/Nm³	⊠Measurement		
$NCV_{RG,MPy}$		□Calculation		
		⊠Other: lab analysis		
		□Estimation	The approach meets the data quality requirements comparable to the EU ETS.	OK
Volume of fuel gas consumed by com- pressors of the LPG plant, measured by		□Modelling		
Compact Orifice Plate flow meter	Nm³	⊠Measurement		
50		□Calculation		
FC _{MP,y}		□Other:		
Electricity consumed by the LPG plant,		□Estimation	The approach meets the data	OK
measured by the Energy meters (Schneider PM5560)	MWh	□Modelling	quality requirements comparable to the EU ETS.	





Parameter	Units	Monitoring Methodology	Verified situation	Concl.
MWhproject		⊠Measurement		
, ,		⊠Calculation		
		□Other: lab analysis		

Monitoring procedures of above parameter	Verified situation	Concl.
Implementation of the procedure:1. Confirm that the monitoring arrangements described in the monitoring procedure, including roles and responsibilities, are feasible within the project design.	Monitoring arrangements as well as roles and responsibilities have been checked by means of auditable evidence during the verification process.	OK
2. Confirm that the means of implementation of the MP, including the data management and quality assurance and quality control procedures, are sufficient to ensure that the emission reductions achieved by / resulting from the proposed GHG project can be reported ex post and verified.	Management structure and responsibilities for data management and quality assurance are clearly defined and addressed. Based on the consistent data management system and its quality and quality control procedures the emission reductions from the project activity can be reported and verified.	OK





SECTION 3. Assessment of data and calculation of GHG emission reductions

Requirement	Verified situation	Concl.
3.1 Have calculations of baseline emissions, project activity emissions and emissions related and/or affected by the GHG project, as appropriate, been carried out in line with the formu-lae and methods described in the applied criteria, procedure and/or methodology? Check consistency in the ERs spreadsheet	It is determined appropriately as per the conservative approaches based on the reading records of the flowmeters and laboratory test results for NCV during this monitoring period. BE= 339,761 tCO ₂ e PE= 9,774 tCO ₂ e ER= 329,986 tCO ₂ e Based on estimated emission reductions of 809,640 tCO ₂ e.for 2022 in the validated PDD, this five (5) months monitoring period (from 01/08/2022 to 31/12/2022), the equivalent amount for this monitoring period is approx.337,350 tCO ₂ e. The UER achieved in this monitoring period is minor less than the estimated value by 2.18%.	OK
 3.2 Has the calculation tool been correctly documented? Check its consistency and formulae. baseline emissions project emissions controlled by the PP related to the project. affected by the project emission reductions of the project. 	The spreadsheet "2023-03-15 ER Calculation Aug-Dec 2022. xlsx" has been checked and found the appropriateness.	OK
3.3 Is a complete set of data available during the specified monitoring period? If only partial data is available because activity levels or non-activity parameters have not been monitored in accordance with the applied criteria, procedure and/or	The raw data records and sampling test data of SCADA system have been checked on-site by the lead auditor and found complete. The records titled Weekly production data 2022.xlsx	OK

Requirement	Verified situation	Concl.
methodology, conduct an assessment of the potential impacts of these changes.	➤ Feed Gas Summary Aug - Dec 2022	
	➤ Fuel gas consumption summary Aug-Dec 2022.xlsx	
	Plant Report (Aug to Dec-2022).pdf	
	➤ ER Calculation Aug-Dec 2022.xlsx	
	Aug-Dec.2022 Electric consumption summary.xlsx	
	Monthly Receipt Notices for recovered gas	
	Max Compressor Gas Consumption.xlsx	
	Above evidence has been verified and found consistent.	
3.4 Has information provided for quantifying GHG emissions reductions been cross-checked with other sources such as plant logbooks, inventories, purchase records, laboratory analysis?	All data inputs to UER calculations have been cross checked with the data records	OK
3.5 Have appropriate emission factors, IPCC default values, and other reference values been correctly applied?	All the data applied appropriately as per the validated PDD, which are in line with the requirements in EU FQD rules	OK







Annex 2 Verification Finding List





	Non-Conformities	
Finding CAR #01	MR version 1, Section B.1: Type o	f flow meter
Non-conformity	It is described that "They consist of Orifice Meter Flow Computer to measure the volume of feed gas and Gas Chromatography (GC) to measure Gross Calorific Value of feed gas."	
	However, "Ultrasonic meters" is menti Section C1. Please explain the differe necessary.	. .
Correction /Clarifi- cation Response	The error has been corrected in the MR. It is the Ultrasonic Flow Meters that are used to measure volume of total recovered gas (feed gas). There are two Ultrasonic Flow Meters (USM) installed on Petronas site, one used as main meter and the other one used as backup meter.	
	The Orifice Meter Flow Computer is gas fuel combusted in the compresso	. ,
Assessment Method for correction	☑ Inspection☐ Interview☑ Check of docs☐ Sample	☐ calculation ☐ Comparison ☐ Other
Final Conclusion	The types and specifications of the flow meters have been confirmed during on-site inspection. It is found that both the flow meters used to measure the feed gas and fuel gas have been specified appropriately in the final version of the monitoring report, and the typo in Section B.1 has been corrected. Hence CAR is closed.	
Assessment	□ material non-conformity☑ non-material non-conformity	☐ Forward Action Request ☐ issue closed





Clarifications

Finding CL #01	MR version 1, Section B.1: Identificati	on of Point F
Clarification re- quest	It is described that the monitoring equipment related to the baseline emission measurement are located at gas delivery point.	
	According to methodology AM0009 vindicate here does the gas delivery po	
Clarification Re- sponse	Point F is now clearly defined in section B.1 as follows:	
	The monitoring equipment related to the ment are located at gas delivery public Ultrasonic Flow Meters to measure the Chromatography (GC) to measure Great Chromatography (GC) (GC) to measure Great Chromatography (GC) (GC) (GC) (GC) (GC) (GC) (GC) (GC)	oint (Point F). They consist of se volume of feed gas and Gas
Assessment	☐ Inspection	⊠ calculation
Method for clarifica- tion	☐ Interview	☐ Comparison
tion	□ Check of docs	☐ Other
	□ Sample	
Final Conclusion	The Point F has been confirmed and i sion of the monitoring report, i.e. it is	•
	Based on the definition of Point F, the tions have been assessed and the bo to in line with the methodology.	
	Hence the CL is closed.	
Assessment	☐ material non-conformity	☐ Forward Action Request
	⊠ non-material non-conformity	⊠ issue closed





Finding CL #02	MR version 1,Section B.1: Lean gas composition	
Clarification request	With regard to LPG system point 4, it is described that Lean gas (C2) extracted and will be used as fuel gas for power plant. Please clarify the composition of the Lean gas. Does it include C2 only or also include C1?	
Clarification Re- sponse	The composition of lean gas include been revised to correct the error.	es both C1 & C2. The MR has
Assessment Method for clarification	☐ Inspection☐ Interview☑ Check of docs☐ Sample	□ calculation □ Comparison □ Other
Final Conclusion	By checking the process flow and cor JGH4), the lean gas was found to thane(C1) and ethane(C2). The typo Hence the CL is closed.	be mainly composed of me-
Assessment	☐ material non-conformity ☑ non-material non-conformity	☐ Forward Action Request ☐ issue closed





Finding CL #03	MR version 1,Section D.2: Accuracy sampling	of flow meters and frequency of
Clarification request	In addition to the type of the flow meters for parameter V_{MPy} and FC_{MPy} in the table (line- <i>Monitoring equipment</i>), it is necessary to indicate the accuracy of the flow meters. With regards to the sampling for NCV analysis, please indicate the actual frequency in the table, daily or weekly?	
Clarification Re- sponse	Accuracy class of equipment is now also presented in Section D.2 as well as Section C. NCV is automatically sampled continuously using On-line gas chromatography and recorded in daily reports presented for verification as defined in Section C monitoring procedure.	
Assessment Method		□ calculation
for clarification	☐ Interview	☐ Comparison
	⊠ Check of docs	☐ Other
	□ Sample	
Final Conclusion	The accuracy has been checked on-site against the documented evidence of the calibration certificates. The sampling frequency has been confirmed by checking the daily records automatically printed out by the Gas Chromatograph module installed inside the Ultrasonic Flow Meter at 12 PM every day, which meets the requirements for the minimum frequency of analyses in Article 35 & Annex VII of Commission Implementing Regulation (EU) 601/2012. Hence the CL is closed.	
Assessment	☐ material non-conformity	☐ Forward Action Request
	□ non-material non-conformity	⊠ issue closed



Forward Action Request

None





Annex 3 List of Reviewed Evidences

		Reviewed Evidences
General background information	/1/	COUNCIL DIRECTIVE (EU) 2015/652 of 20 April 2015 laying down calculation methods and reporting requirements pursuant to Directive 98/70/EC of the European Parliament and of the Council relating to the quality of petrol and diesel fuels
	/2/	DIN EN ISO 14064-2:2012; Greenhouse gases – Part 2: Specification with guidance at the project level for quantification, monitoring and reporting of greenhouse gas emission reductions or removal enhancements
	/3/	Directive 2009/30/EC of the European Parliament and of the Council of 23 April 2009
	/4/	COMMISSION REGULATION (EU) No 600/2012 of 21 June 2012 on the verification of greenhouse gas emission reports and tonne-kilometre reports and the accreditation of verifiers pursuant to Directive 2003/87/EC of the European Parliament and of the Council
	/5/	COMMISSION REGULATION (EU) No 601/2012 of 21 June 2012 on the monitoring and reporting of greenhouse gas emissions pursuant to Directive 2003/87/EC of the European Parliament and of the Council
	/6/	GUIDANCE NOTE on approaches to quantify, verify, validate, monitor and report upstream emission reductions
Project-spe-	/7/	Approved baseline methodology AM0009:"Recovery and utilization of gas from oil
cific back- ground	/ / /	wells that would otherwise be flared or vented" (Version 07.0)
	/8/	UNFCCC CDM methodological tool 03:"Tool to calculate project or leakage CO ₂ emissions from fossil fuel combustion" (Version 03.0)
	/9/	UNFCCC CDM methodological tool 05:"Baseline, project and/or leakage emissions from electricity consumption and monitoring of electricity generation" (Version 03.0)
	/10/	UNFCCC CDM methodological tool 07:"Tool to calculate the emission factor for an electricity system" (Version 07.0)





Reviewed Evidences

Project-specific documents

- /11/ Project Design Document version 11 dated 3rd February 2023
- /12/ Validation report-version 1 dated 3rd February 2023
- /13/ Business license of the project owner
- /14/ Environmental monitoring and management plan "RKL-RPL Rinci sem. 1 2022 final.pdf"

Records of measurement instrument:

- /15/ Weekly production data 2022.xlsx
- /16/ Feed Gas Summary Aug Dec 2022
- /17/ Fuel gas consumption summary Aug-Dec 2022.xlsx
- /18/ Plant Report (Aug to Dec-2022).pdf
- /19/ Aug-Dec.2022 Electric consumption summary.xlsx
- /20/ Monthly Receipt Notices for recovered gas
- /21/ Max Compressor Gas Consumption.xlsx
- /22/ Monitoring Manual of the operator
- /23/ Flowmeter instruction manual
- /24/ Gas sales and purchase agreement

Records of Sampling and Laboratory testing:

- /25/ Flowcom raw gas (01/08. to 31/12.2022) analysis reports.pdf.
- /26/ 2023-03-15 Feed Gas Summary Aug Dec 2022.xlsx

Records of Calibration:

- /27/ Calibration reports of the flow meters (Ultrasonic) dated 02/06/2021 and 02/12/2020dated 20/01/2022 (valid to 19/01/2023)
- /28/ Calibration reports of the flow meters (Compact Orifice Plate) dated 10/01/2022 and 04/01/2023
- /29/ Calibration reports of energy meters(Schneider PM5560) dated 09/12/2021 and 05/01/2023.

Calculation sheets and raw data:

- /30/ ER Calculation Aug-Dec 2022.xlsx
- /31/ GHG per MJ Data, Aug-Dec 2022.xlsx"
- /32/ GOR Aug-Dec 2022.xlsx"

Photos (on-site inspection 30 March 2023)





Annex 4 List of Interviewed Persons







Teilnehmerliste / Participant List:

Allgemein / General	
Auftragsnummer / Order No.	UER097 -verification (from 01/08/2022 to 31/12/2022)
Firma / Company	PO and operator: PT. Arsynergy Resources Contracting party: Agasco
Anlage / Project	Recovery and Utilization of Associated Gas at Bukit Tua LPG Plant – PT. Arsynergy Resources
Datum des Audits / Date of Audit	30 March 2023 on-site visit

Name / Name	Funktion / Function	Unterschrift / Signature
Robin Wang	Verico, Lead Auditor	30
Werner Betzenbichler	Verico, Auditor	
Tom Hayes	Agasco	I things
Andre Bonard	L Agusco	my
Ranbay Sit.	La Agusco ARNYAFRON	RA
7.		

6 2013-06-24

UER097-I_Bukit Tua LPG- Participant list #1.docx Seite 1/1



Annex 5 Appointment Certificates





TIFIKAT CERTIFICATE

Ernennungsurkunde

Certificate of Appointment

Robin Wang

erfüllt die Voraussetzungen der Prüfstelle der **verico** sce und wird ernannt zum fulfills the requirements according to the guidelines of the verification body of **verico** sce and is appointed as

Auditor / Lead Auditor

für Verifizierungen nach ISO 14064-3

für die folgenden Scopes/Sektoren for the following scopes/sectors

ISO14064-1: 1, 2, 16

ISO14064-2: 1, 3, 8, 10 (CDM Sektoren)

Die Anforderungen des QM-Handbuches der Prüfstelle von verico SCE sind bindend.

The requirements of the QM-Manual of the verification body of verico SCE are binding.

Diese Ernennung gilt 5 Jahre.

This appointment is valid for 5 years.

Zertifikat Nr. 14064 A29 ISO14064-3

Langenbach, 28.11.2020

Javier Vallejo Drehs





Ernennungsurkunde

Certificate of Appointment

Werner Betzenbichler

erfüllt die Voraussetzungen der Prüfstelle der **verico** sce und wird ernannt zum fulfills the requirements according to the guidelines of the verification body of **verico** sce and is appointed as

Auditor / Lead Auditor / Technischer Rezensent

für Verifizierungen nach ISO 14064-3

für die folgenden Scopes/Sektoren for the following scopes/sectors

ISO14064-1: 1, 2, 4, 6, 7, 8 (AVR Scopes), 14, 17, 20

ISO14064-2: 1-13 (CDM Sektoren)

Die Anforderungen des QM-Handbuches der Prüfstelle von verico SCE sind bindend.

The requirements of the QM-Manual of the verification body of verico SCE are binding.

Diese Ernennung gilt 5 Jahre. This appointment is valid for 5 years.

Zertifikat Nr. 14064 A9 ISO14064-3

Dr. Kolmetz

Langenbach, 6.7.2018

Annex B4 - Ernennungsurkunde Betzenbichler ISO14064_3 2018 Seite 1/1





Ernennungsurkunde

Certificate of Appointment

Luis Robles Olmos

erfüllt die Voraussetzungen der Prüfstelle der **verico** sce und wird ernannt zum fulfills the requirements according to the guidelines of the verification body of **verico** sce and is appointed as

Lead Auditor / Technical Reviewer

für die folgenden Scopes/Sektoren for the following scopes/sectors

ISO14064-1: 1, 6, 14, 15, 21

ISO14064-2: 1, 3, 7, 10, 13, 14, 15

CLIMA: 1, 3, 4, 7, 13, 15, 17

Die Anforderungen des QM-Handbuches der Prüfstelle von verico SCE sind bindend.

The requirements of the QM-Manual of the verification body of verico SCE are binding.

Diese Ernennung gilt 5 Jahre.

This appointment is valid for 5 years.

Zertifikat Nr. 14064 A16 ISO14064-3

Langenbach, 03.05.2023

Javier Vallejo Drehs

-A10e-2013-06-24

